




Harness the Potential of Market shifts.

MAHINDRA MANULIFE DYNAMIC BOND FUND

(An open ended dynamic debt scheme investing across duration. A relatively high interest rate risk and moderate credit risk)



April 30, 2025

Who Should Invest?

- Investors seeking to invest in a bond fund positioned to benefit from volatility in the debt markets
- Investors seeking to invest across duration and permissible credit curve to benefit from medium term anomalies.
- Ideal for investors with moderate risk profile

Asset Allocation & Other Details

Under normal circumstances the asset allocation pattern will be:

Instruments	Indicative Allocation (%of net assets)			
	Minimum	Maximum		
Debt* & Money Market instruments	0%	100%		
Units issued by REITs & InvITs	0%	10%		

^{*} Includes securitized debt and debt instruments having structured obligations/credit enhancements (such as corporate / promoter guarantee, conditional and contingent liabilities, covenants, pledge and / or Non Disposal Undertaking of shares etc) upto 35% of the net assets of the Scheme.

Benchmark: CRISIL Dynamic Bond A-III Index

Entry Load: N.A. Exit Load: Nil

Portfolio Update For the Month

- The Annualised Portfolio YTM of the portfolio is around 6.78%.
- The Modified Duration of the portfolio (MD) increased to around 7.03 years
- The Portfolio largely derives it duration from Gilts as we believe that the AAA credit spreads may expand as we move ahead

Scheme Positioning

Mahindra Manulife Dynamic Bond Fund endeavours to take advantage of interest rate movements. With the flexibility to counter a dynamic environment, the Scheme aims to generate regular returns and capital appreciation through active management of portfolio in line with the evolving interest rate scenario.

Fund Manager: Mr. Rahul Pal

Total Experience: 22 years

Experience in managing this fund: 6 years and 9 months (managing since August 20, 2018)



MUTUAL FUND

Mahindra Manulife Dynamic Bond Fund

An open ended dynamic debt scheme investing across duration. A relatively high interest rate risk and moderate credit risk.

Distributed by:

One Pager

April 30, 2025

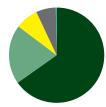
Portfolio Information

Current Month April 30, 2025				
AUM (Rs. In Crore)	95.59			
Monthly AAUM (Rs. In Crore)	84.31			
Annualised Portfolio YTM*1	6.78%			
Macaulay Duration (Years)	7.30			
Modified Duration	7.03			
Residual Maturity (Years)	12.92			

Previous Month March 31, 2025				
AUM (Rs. In Crore)	77.75			
Monthly AAUM (Rs. In Crore)	78.34			
Annualised Portfolio YTM*1	7.12%			
Macaulay Duration (Years)	8.50			
Modified Duration	8.20			
Residual Maturity (Years)	18.17			

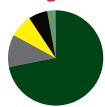
^{*}In case of semi annual YTM, it will be annualised

Asset Allocation (%)



- 64.57 Government Bond
- 24.04 Corporate Bond
- 5.53 State Government Bond
- 3.87 Cash & Cash Equivalents**
- 1.76 Real Estate Investment Trusts
- 0.23 Corporate Debt Market Development Fund

Rating Profile (%)



- 70.10 Sovereign
- 14.51 AAA
- 6.89 AA+
- 3.87 Cash & Cash Equivalents**
- 2.63 AA
- 1.76 Real Estate Investment Trusts (REIT)
- 0.23 Corporate Debt Market Development Fund

Top 10 Debt Holdings

Current Month April 30, 2025					
Security	% to Net Assets				
6.79% GOI (MD 07/10/2034) (SOV)	40.42%				
7.09% GOI (MD 05/08/2054) (SOV)	16.31%				
7.34% GOI (MD 22/04/2064) (SOV)	5.61%				
7.64% Maharashtra SDL (MD 25/01/2033) (SOV)	5.53%				
REC Limited (CRISIL AAA rated CB)	5.44%				
National Bank For Agriculture and Rural Development (CRISIL AAA rated CB)	5.35%				
TVS Credit Services Limited (CRISIL AA+ / ICRA AA+ rated CB)	4.79%				
Power Finance Corporation Limited (CRISIL AAA rated CB)	3.72%				
360 One Prime Limited (CRISIL AA rated CB)	2.63%				
7.23% GOI (MD 15/04/2039) (SOV)	2.24%				
Total	92.04%				

March 31, 2025				
Security	% to Net Assets			
7.09% GOI (MD 05/08/2054) (SOV)	42.68%			
6.79% GOI (MD 07/10/2034) (SOV)	13.05%			
7.34% GOI (MD 22/04/2064) (SOV)	6.77%			
7.64% Maharashtra SDL (MD 25/01/2033) (SOV)	6.71%			
National Bank For Agriculture and Rural Development (CRISIL AAA rated CB)	6.53%			
Power Finance Corporation Limited (CRISIL AAA rated CB)	4.52%			
360 One Prime Limited (CRISIL AA rated CB)	3.22%			
TVS Credit Services Limited (CRISIL AA rated CB)	3.22%			
7.23% GOI (MD 15/04/2039) (SOV)	2.70%			
TATA Realty & Infrastructure Limited (ICRA AA+ rated CB)	2.58%			
Total	91.99%			

Previous Month

CP - Commercial Paper, CD - Certificate of Deposit, CB - Corporate Bond, SOV- Sovereign

Significant Portfolio Changes Of The Current Month

Fresh additions	Complete exits
Security	Security
Nexus Select Trust - REIT	-
REC Limited (CB)	-

CP - Commercial Paper. CD - Certificate of Deposit. CB - Corporate Bond. SOV- Sovereign

Note: The companies/stock(s) referred above are only for the purpose of disclosure of significant portfolio changes during the month and should not be construed as recommendation to buy/sell/ hold. The fund manager may or may not choose to hold these companies/stocks, from time to time. Investors are requested to consult their financial, tax and other advisors before taking any investment decision(s).

Easy Systematic Plans

Systematic Investment Plan

With this you can

- Build corpus in the long term
- Take advantage of rupee cost averaging
- Experience the power of compounding even on small investments

Choice of frequencies

WeeklyMonthlyQuarterly

Choice of dates

Any date of your choice

Minimum amounts / instalments

- 6 instalments of ₹ 500 each under weekly frequency
- 6 instalments of ₹ 500 each under monthly frequency
- 4 instalments of ₹ 1500 each under quarterly frequency

Systematic Transfer Plan

With this you can

- Take measured exposure into a new asset class
- Rebalance your portfolio

Choice of frequencies

• Daily • Weekly • Monthly • Quarterly

Choice of dates

Any date[^] of your choice

Minimum amounts / instalments

- 6 instalments of ₹500 each under daily, weekly and monthly frequency
- 4 instalments of ₹1500 each under quarterly frequency

Systematic withdrawal Plan

With this you can

• Meet regular expenses

Choice of frequencies

•Monthly •Quarterly • Half-Yearly & Annual

Choice of dates

Any date of your choice

Minimum amounts / instalments

 2 instalments of ₹ 500 each under monthly / quarterly / Half-Yearly & Annual frequency

^STP can be registered for any date under the monthly and quarterly frequencies and for any business day under the weekly frequency.

¹Yield to maturity should not be construed as minimum return offered by the Scheme

^{**}Cash & Cash Equivalents includes Fixed Deposits, Cash & Current Assets and TREPS.

Data as on April 30, 2025

Scheme Performance (as on April 30, 2025)

Mahindra Manulife Dynamic Bond Fund

Managed by Rahul Pal		CAGR R	eturns (%)		Value of Investment of ₹ 10,000*				NAV / Index Value (as on	
	1 Year	3 Years	5 Years	Since Inception	1 Year (₹)	3 Years (₹)	5 Year (₹)	Since Inception (₹)	April 30, 2025)	
Regular Plan - Growth Option	10.38	6.85	5.16	5.47	11,038	12,202	12,865	14,287	14.2868	
CRISIL Dynamic Bond A-III Index^	10.97	7.76	6.73	8.11	11,097	12,519	13,854	16,862	5,841.14	
CRISIL 10 Yr Gilt Index^^	12.58	8.57	5.55	7.41	11,258	12,803	13,103	16,146	5,112.01	

[^]Benchmark ^^Additional Benchmark. CAGR - Compounded Annual Growth Rate. Inception/Allotment date: 20-Aug-18.

Past performance may or may not be sustained in future and should not be used as a basis of comparison with other investments. Since inception returns of the scheme is calculated on face value of Rs. 10 invested at inception. The performance details provided above are of Growth Option under Regular Plan. Different Plans i.e Regular Plan and Direct Plan under the scheme has different expense structure. *Based on standard investment of Rs. 10,000 made at the beginning of the relevant period.

Scheme Name	Scheme	Fund Manager(s)	Managing since	CAGR Returns (%)		
	Inception Date			1 yr	3 yrs	5 yrs
Mahindra Manulife Equity Savings Fund - Reg - Growth	01-Feb-17	Mr. Manish Lodha (Equity Portion)	21-Dec-20			
		Mr. Renjith Sivaram (Equity Portion)	03-Jul-23	5.03	8.56	12.81
		Mr. Rahul Pal (Debt Portion)	Since inception			
Nifty Equity Savings Index^				8.83	9.64	11.44
Mahindra Manulife Aggressive Hybrid Fund - Reg - Growth	19-July-19	Ms. Fatema Pacha (Equity Portion)	16-Oct-20			
		Mr. Manish Lodha(Equity Portion)	21-Dec-20	10.75	16.40	21.41
		Mr. Rahul Pal (Debt Portion)	Since inception	10.73	10.40	21.41
		Mr. Amit Garg (Debt Portion)	02-May-24			
CRISIL Hybrid 35+65 Aggressive Index^				8.48	12.67	17.33
Mahindra Manulife Liquid Fund - Reg - Growth	04-Jul-16	Mr Rahul Pal	Since inception	7 20	6.84	5.47
		Mr. Amit Garg	08-Jun-20	7.28	0.04	5.47
CRISIL Liquid Debt A-I Index^				7.21	6.84	5.54
Mahindra Manulife Low Duration Fund - Reg - Growth	15-Feb-17	Mr Rahul Pal	Since inception	7.56	6.46	5.57
CRISIL Low Duration Debt A-I Index^				7.94	7.03	6.18
Mahindra Manulife Ultra Short Duration Fund - Reg -	17-Oct-19	Mr Rahul Pal	Since inception		6.66	5.62
Growth		Mr. Amit Garg	08-Jun-20	7.45		
CRISIL Ultra Short Duration Debt A-I Index^				7.65	7.09	6.02
Mahindra Manulife Overnight Fund - Reg - Growth	23-Jul-19	Mr Rahul Pal	Since inception	6.40	6.25	4.99
		Mr. Amit Garg	08-Jun-20	6.48		
CRISIL Liquid Overnight Index^				6.59	6.40	5.13
Mahindra Manulife Arbitrage Fund - Reg - Growth	24-Aug-20	Mr. Navin Matta (Equity Portion)	24-Oct-24			
		Mr. Manish Lodha (Equity Portion) [£]	21-Dec-20	5.84	5.37	_
		Mr. Rahul Pal (Debt Portion)	Since inception			
Nifty 50 Arbitrage Index^				7.71	7.08	-
Mahindra Manulife Short Duration Fund - Reg - Growth	23-Feb-21	Mr. Rahul Pal	Since inception	8.89	6.63	_
CRISIL Short Duration Debt A-II Index^		1 1 1 1 1	Since inception	8.90	7.06	-
Mahindra Manulife Balanced Advantage Fund - Reg -	30-Dec-21	Ms. Fatema Pacha (Equity Portion)		4.54	11.84	
Growth		Mr. Manish Lodha (Equity Portion)	Since inception			-
		Mr. Rahul Pal (Debt Portion)]			
Nifty 50 Hybrid Composite Debt 50: 50 Index^				9.98	10.94	-
	L				1	1

[^]Benchmark CAGR - Compounded Annual Growth Rate. Past performance may or may not be sustained in future and should not be used as a basis of comparison with other investments. The performance details provided above are of Growth Option under Regular Plan. Different Plans i.e Regular Plan and Direct Plan under the scheme has different expense structure. Mr. Rahul Pal manages 11 schemes of Mahindra Manulife Mutual Fund. The performance data for the schemes which have not completed one year has not been provided.

^{*}Note: Pursuant to notice cum addendum no. 16/2025, Fund Manager of the scheme has been changed from Mr, Navin Matta, Mr. Manish Lodha and Mr. Rahul Pal to Mr. Mitul Doshi, Mr. Navin Matta and Mr. Rahul Pal with effect from May 02, 2025.

Scheme Name	This Product is Suitable for investors who are seeking*	Scheme Riskometer	Scheme Benchmark	Benchmark Riskometer
Mahindra Manulife Dynamic Bond Fund	To generate regular returns and capital appreciation through active management of portfolio. Investments in debt & money market instruments across duration. Investors should consult their financial advisers if in doubt about whether the product is suitable for them.		As per AMFI Tier I Benchmark i.e. CRISIL Dynamic Bond A-III Index	Moderate Risk Low to Moderate Risk Low Risk Low Risk RISKOMETER The risk of the benchmark is Moderate

Potential Risk Class Matrix for Debt scheme(s) of the fund

Pursuant to Clause 17.5 of the SEBI Master Circular SEBI/HO/IMD/IMD-PoD-1/P/CIR/2024/90 dated June 27, 2024 Potential Risk Class ('PRC') Matrix for debt schemes based on Interest Rate Risk and Credit Risk is as follows:

Potential Risk Class Matrix (Maximum risk the Scheme can take)							
Credit Risk → Relatively Low Moderate Relatively High							
Interest Rate Risk↓	(Class A)	(Class B)	(Class C)				
Relatively Low (Class I)							
Moderate (Class II)							
Relatively High (Class III)		B-III					

Disclaimer: Readers of this material should rely on information / data arising out of their own investigations and advised to seek independent professional advice and arrive at an informed decision before making any investments. Neither Mahindra Manulife Investment Management Private Limited nor Mahindra Manulife Trustee Private Limited, its directors or associates shall be liable for any damages that may arise from the use of the information contained herein.